



At FES our vision is to be a community where everyone is empowered to be lifelong learners.

PRIMARY HOME LEARNING PLAN				
Grade:	Kindergarten/Grade 1 Rachel Doucette			
TEACHER	Rachel.Doucette@nbed.nb.ca			
Sarah Mahar Bridget Nugent	Principal: sarah.mahar@nbed.nb.ca ; Vice-Principal: bridget.nugent@nbed.nb.ca			
Cindy Crowhurst	Resource: cynthia.crowhurst@nbed.nb.ca			
Dianne Lord	Guidance: <u>dianne.lord@nbed.nb.ca</u>			
School	florencevilleelementary@nbed.nb.ca			

In accordance with the communication sent from our Minister of Education, Dominic Cardy, on April 2, 2020, Home Learning Opportunities to support literacy & numeracy outcomes will be made available online weekly by Teachers.

Families are encouraged to:

- Support their children to complete the options below for an average of one hour per day.
- Read aloud with their children daily.
- Consider daily physical activity and free play as an important part of their child's mental health and skill development.

IMPORTANT Notice

Everything on this plan is also on the Web Page. Please Visit Mrs. Doucette's Primary Concerns <u>https://mrsrdoucettefes.weebly.com/</u>

Dear Parents: Please remember that these are learning suggestions. You do not need to do all of them. Just pick what works for you. Do what you can and have fun.

Description of Learning Activities

Literacy
Phonological Awareness (Both Grades should practice this as the words are getting more complex)

• Segmenting Sounds for spelling: Pull the sounds apart.

Ug		ub		UN	
bug hug	slug plug	cub rub	stub club	bun fun	sun spun
mug	shrug	tub	scrub	run	stun

<u>3to3</u>

Key to the Kingdom LinkThe Man From Peru LinkWatch my friend, Mrs. Little
do some 3to3 with you.
Grade K Week 1
Grade 1 Week 1I represented The Moon is Round
with a drawing and Playdoh. Can
you represent a rhyme?Image: Construction of the second of the seco

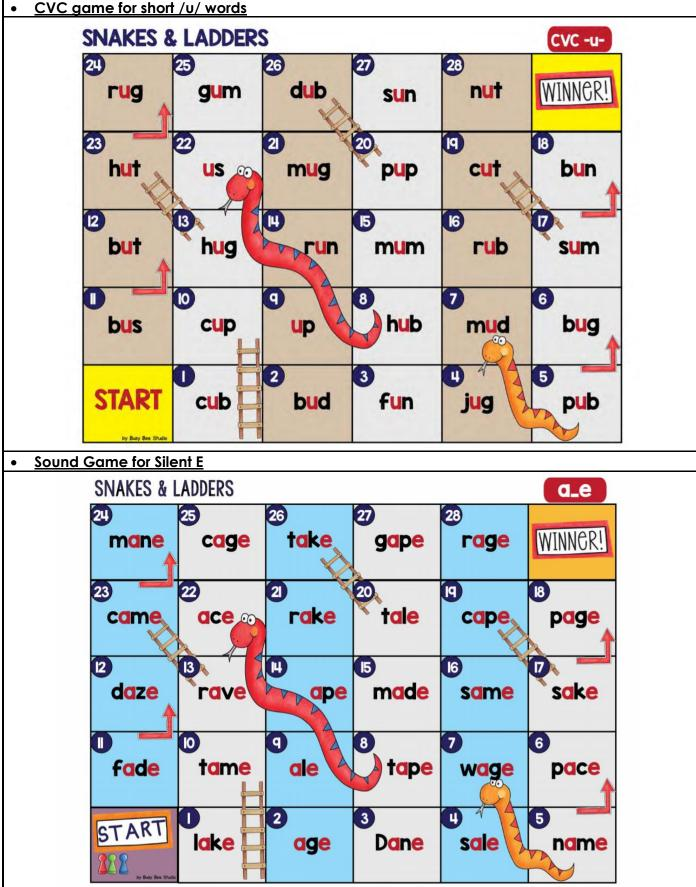
Word Work

<u>High Frequency Word Toss:</u> Practice your sight words by tossing a soft ball back and forth or up in the air, saying each letter in the word as you toss. (t-h-e - 3 tosses) Grade 1 Word Families: Spelling Practice

ame		ide			oke	
came	tame	hide	bride	joke	smoke	
game	blame	ride	pride	poke	spoke	
name	frame	side	slide	woke	choke	
same	flame	wide		broke	stroke	








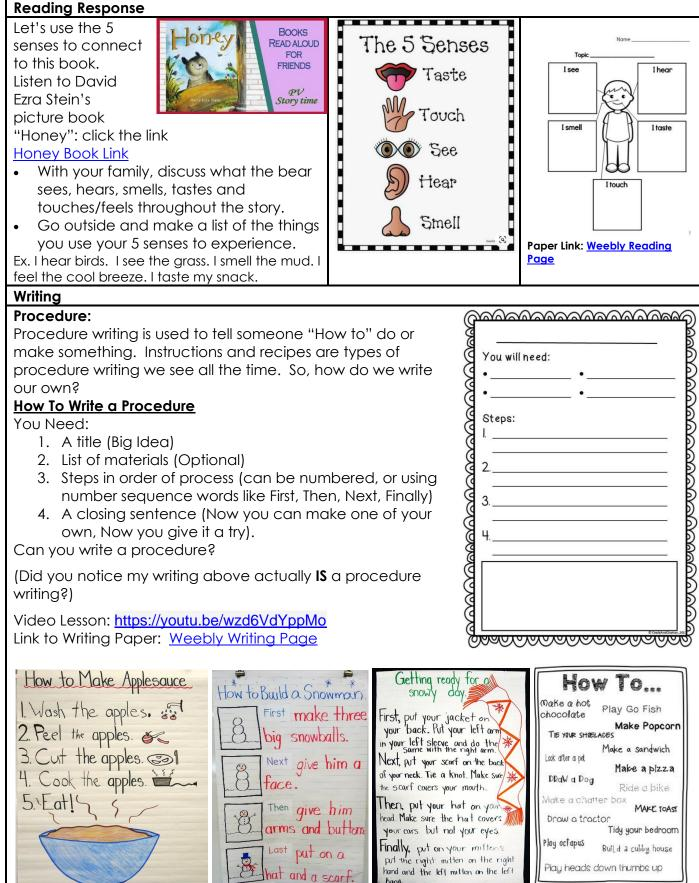
















At FES our vision is to be a community where everyone is empowered to be lifelong learners.

Numeracy

Counting and Numbers

• Link to counting songs page: Weebly Counting Page

Counting with Money: Ask mom or dad for some pennies, nickels and dimes. Practice counting by 1s, 2s, 5s and 10s




Addition & Subtraction:

<u>Clip Addition:</u> Write a number sentence on a paper and have your child represent it on a stick with some clips.



Hoop Subtraction: Place several items in a hoop (K: 2-10) (Gr:1 2-20) Start with all the items in the hoop and have your child tell you the amount. Then remove some, and



have your child tell you the left overs. Ex. There are 10 in the hoop. I will take away 4. How many are left. There are 6 left. So 10-4=6.

Mental math **Subitizing** Partners of 10 Match: On a large paper or the Subitizing Speedy Match: Make a game board with several dot configurations up to back of a cut open What Makes 10? cereal box, make a 10. Using dixie cups or paper circles, Write circle. On post-it the numbers papers, or small from 1-10. Hand squares of paper vour child one write the numbers 0cup at a time 10, twice. Place the and have them cover the numbers outside of the circle. Your child matching dot Make Ten can then match the arrangement. with Sticky Notes GO FOR partners of 10. Every What Makes 10? SPEED!!! Try your correct match stays 3 in the circle. best not to count!





Math Work Sheets					
Check My Math Name I think I got some Equation True or questions wrong on my True math work. I need you to check. Solve the	Folse Folse	Count by 2s to problems.	solve the	www.worksheetfun.com A duck has 2 legs. How many legs do 2 ducks have? How many legs do 3 ducks have? How many legs do 3 ducks have?	
math questions. If the number sentence is correct, place it in the TRUE box. If the Number sentence is wrong, place it in the FALSE box.	4+8 = 10 3 + 2 = 5 1 + 7 = 7 7 + 3 = 9 6 + 5 = 11 9 + 3 = 15			Hew many legs do 4 ducks have? How many legs do 5 ducks have? How many legs do 5 ducks have? How many legs do 6 ducks have? How many legs do 6 ducks have? Copyright @ 2013 www.wcrksheetfun.com Ail rights reserved	
Document Link: <u>Weebly Addition Page</u>		Document Link	Weebly Cou	nting Page	
The Lifecyle of the Chicken: I love chickens. They give us eggs. The eggs we get at the store do not have chicks in them, but other eggs from farms can. So how do chickens come out of the eggs? What do they eat? How do they grow? Watch the video below.	Can you r the egg g a hen, wh	rows a baby an 10 lays an egg so	lifecycle? T d hatches, t	Life Cycle of a hicken bicken	
		Learning			
Add 'Em Up HopScotch: Draw numbers to 12 close enough to hop. Roll two	pavemen		ag, ball, roc child tell you		
dice, add the amounts and hop to that number.		R	Common blim br flime fr fr pr sn sn sn sn sn sn sn sn sn sn sn sn sn	sk sl sm sk sl sm st sw tr scr spr str	





At FES our vision is to be a community where everyone is empowered to be lifelong learners.

Make Explore Create

Can you use items around your house to make a road map? You could use tape on the floor or on a table. Or you could open a box and lay it flat to draw your road on the inside. You could even put boxes together to make the road map even bigger. Can you add buildings? Can you add trees? Can you add signs?



Make a Gratitude Jar: Focus on the positive to keep your heart happy.

- 1. Find a jar and decorate it. Make a label for it. Write something like "I am thankful" or "Gratitude Jar".
- 2. Every day, on a small piece of paper, write down something good that happened to you or something you liked that day.
- 3. Every weekend, take some time together, open your jar and read all the reasons you have to be thankful!

Thank you Nicolas, for this idea!

https://www.pbs.org/parents/crafts-and-experiments/make-a-gratitude-jar